THE Q BOAT GUARD & HEATER

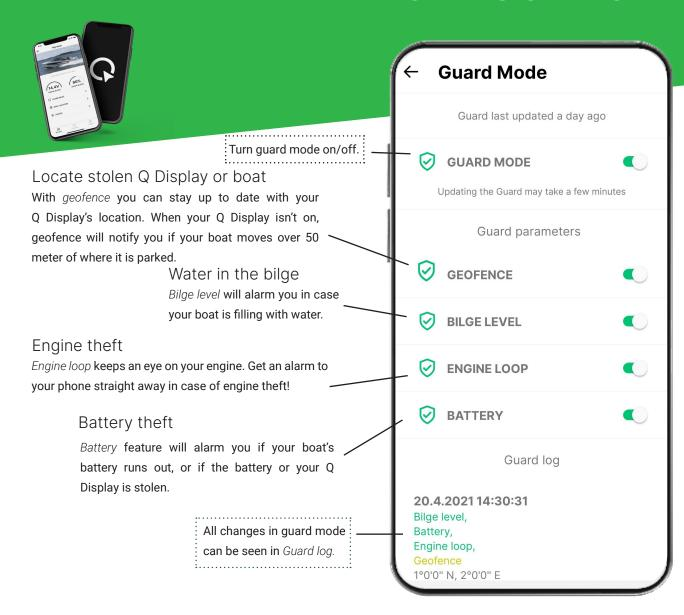
HOW TO: Connect to your Q Display with a QR code

Use the Boat Guard feature with the Q mobile app. Connect your Q Display to the app via a QR code, found in the Q Display's System

KEEP YOUR BOAT SAFE IN THE DOCKS

- Antitheft alarm for Q 2 Series Displays.
- Found in Q Experience, Buster Q, and Yamarin Q mobile apps.
- Guard mode is **on when the Q Display is not** Keeps your boat safe in the docks.
- Get notifications on all alarms immediately to your phone. All status updates will be recorded in the guard log.

ANTITHEFT ALARM FOR YOUR BOAT



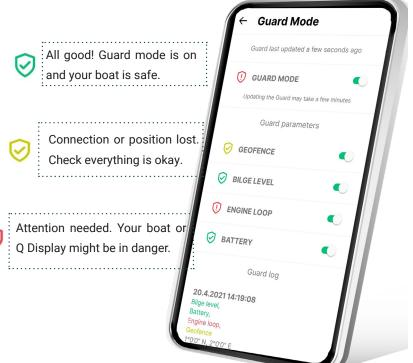
USER INFO


After first connection, the guard mode will be automatically activated when you turn your Q Display off. Please note, that the guard mode cannot be active when the Q Display is on.

You'll get a notification every time your boat or Q Display might be in danger and you need to check in. Make sure to switch guard mode off when doing maintenance work.

All status changes in the guard will be saved in the guard log.

NOTE. The Q Guard only works in Q Display 2 Series.





KEEP YOUR GUARD UP

In case of engine theft a loud siren will go off in your boat. It will ring in 1 minute cycles until the guard mode is turned off from your mobile app. It can take up to 10 minutes for the siren to die after switching it off

In case of boat or Q Display theft, the geofence feature will show you your boat's location in 50 meter accuracy.

Q MOBILE APP'S REMOTE HEATER

- Switch your boat's heater on remotely with Q Mobile app's heater feature. Step right into a warm boat!
- Works in boats with factory-installed Webasto heater and a Q Series 2 Display.
- Set a timer for up to 6 hours. The timer and heater turn off automatically when you turn your Q Display on.
- To extend the duration of the heater turn it off and on again

Make sure that your mobile app's brand matches your Q Display!

THE C EXPERIENCE

Buster